# Revision of the Labour Force Survey from January 2013

The Statistics Bureau of Japan revises the Labour Force Survey by introducing new questionnaires and enhancing current tables from January 2013 in order to accurately grasp the employment/unemployment situation. For detailed background, please refer to "News Bulletin": URL: <a href="http://www.stat.go.jp/english/info/news/index.htm">http://www.stat.go.jp/english/info/news/index.htm</a> (on July 23, 2012).

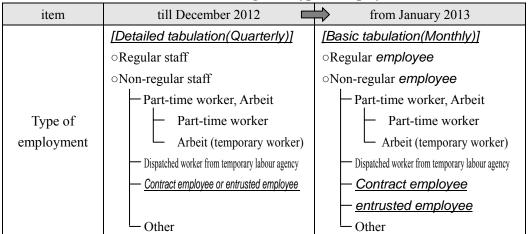
- 1 Revision by changing questionnaires
- 1.1 Basic questionnaire
- 1.1.1 Understanding actual condition of non-regular employment
  - ① Division(partly): "Ordinary employee" → "Indefinite duration contract" & "Limited duration contract"

item till December 2012 from January 2013 Self-employed worker Self-employed worker worker with employee worker with employee without employee(including without employee(including "piecework at home") "piecework at home") oFamily worker oFamily worker ○Employee ○Employee Status in Regular employee Long-term employee employment Executive of company or corporation Executive of company or corporation Ordinary employee Ordinary employee Indefinite duration contract Limited duration contract Temporary employee Temporary employee Daily employee Daily employee

Table 1 : Change in "Status in employment"

② Monthly release and division(partly) of "Type of employment"

Table 2 : Change in "Type of employment"



Note: Personnel of the Self-Defence Forces(inside quarters), who are excluded in "Detailed tabulation", are included in "Basic tabulation" as "Regular employee".

## 1.1.2 New tabulation of Monthly/Annual working hours (estimation)

Monthly hours of work:=(Weekly hours of work / Weekly days of work) \* Monthly days of work

1.1.3 Change: industry/size of enterprise for "Dispatched worker", Dispatching  $\rightarrow$  Dispatched

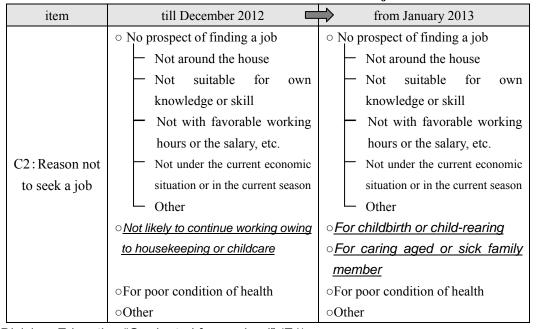
Table 3: Change in "Dispatched worker"

item	till December 2012	from January 2013
Industry	Major Group: <u>Services</u> , <i>N.E.C.</i> * Group: employment and worker dispatching services *N.E.C. stands for "Not Elsewhere Classified"	Each industry of  Dispatched(Client)  business establishment
Number of persons engaged in enterprise	<u>Dispatching</u> business establishment	<u>Dispatched(Client)</u> business establishment

Note: When calculating "change over the year" during 2013, figures for Major Group of industry(new base) are converted into those of "Dispatching" (old base), and then compared with data of previous year by using cross table of industry and type of employment.

- 1.2 Special questionnaire
- 1.2.1 Newly surveyed: reason why respondents work as non-regular employment (A4)
- 1.2.2 Division: "Reason not to seek a job" (C2)

Table 4: Division in "Reason not to seek a job"



1.2.3 Division: Education "Graduated from school" (E1)

Table 5: Division in "Education"

item	till December 2012	from January 2013
item  E1 : Education	OAttending school Primary school, junior or senior high school Junior college College or university, incl. graduate school Graduated from school Primary school, junior or senior high school	OAttending school Primary school, junior or senior high school Junior college College or university, incl. graduate school Graduated from school Primary school, junior or senior high school
	— Junior college     — <u>College or university, incl. graduate school</u>	— Junior college <u>College or university</u>
	Never attended	Graduate school  Never attended

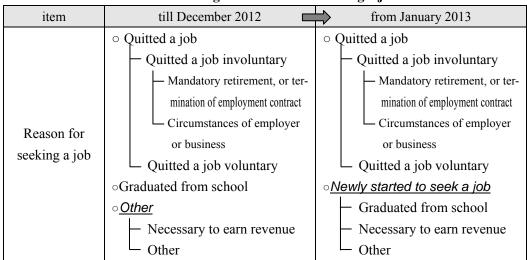
## 1.2.4 Other changes in survey item

Table 6 : Other changes in survey item

Tuble of Other changes in survey from			
item	till December 2012	from January 2013	
Whether wishing	[Basic tabulation(Monthly)]	[Detailed tabulation(Quarterly)]	
	○ Wishing to change the present job	∘ Wishing to change the present	
	— Seeking job	job or to have additional job	
	Not seeking job	— Seeking job	
to change or to	○ Wishing to have additional job	Not seeking job	
have additional	— Seeking job		
job	└ Not seeking job		
	○Not wishing to change the	○Not wishing to change the	
	present job or to have additional	present job or to have additional	
	job	job	
Increase/decrease	Detailed to hulation (A.C.)	dolotod	
of income	<u>Detailed tabulation</u> (A6)	deleted	
D2: Type of employment (previous job)	○Regular staff	○Regular <i>employee</i>	
	○Part-time worker, Arbeit (temporary worker)	○Part-time worker, Arbeit (temporary worker)	
	○Dispatched worker from	○Dispatched worker from	
	temporary labour agency	temporary labour agency	
		○ Contract / Entrusted employee	
	○ <u>Other</u>	○ <u>Other</u>	

- 2 Revision by reviewing current tables, etc.
- 2.1 Reorganizing classifications
- 2.1.1 Reorganizing "Reason for seeking a job"

Table 7: Change in "Reason for seeking a job"



## 2.1.2 Reorganizing "weekly hours of work"

- Subdivide "15-34 hours", "60 hours or more" (Basic: *old* 10,12,13→ *new* II -8,9,3)
- Add "Employed" tabulation for age × weekly hours of work table (Basic: *old* 12—*new* II-9)
- Integrate similar tables, delete excessively detailed tables(Basic: *old* 10-2, 12-2, 13-2, 17, 27-2, 28-2, 29-2, 50, regional 2)

#### 2.2 Enhancement in tabulation ,etc.

## 2.2.1 Newly tabulated "Job tenure" (A3)

#### 2.2.2 Other enhancement, etc.

- Add person-base labour status × Type of household, Family type of household table (Basic: new I -6)
- Add "Employed person not at work" in double-income household (Basic: old 27,  $28 \rightarrow new \text{ IV-7}$ , 8, Detailed: old  $39,40 \rightarrow new \text{ V-1,2}$ )
- Add industry and occupation of the previous job in unemployment person by "Reason unable to take up a job" (Detailed: *old* 23 → *new* III-4)
- Add age group for "Not in labour force(other)" by marital status, relationship to the head of household, education (Detailed: old 2 → new I -2)
- Add "3 months or more" and "1 year or more" in duration of unemployment for reducing round-off error (Detailed: *old* 1,23,42 → *new* I -1, III-4, V-4)
- Standardize the order of "Attending school" and "Housekeeping" in accordance with questionnaires(Basic :  $old\ 2,4 \rightarrow new\ I\ -2,4$ )
- Delete inconsistent age group "age 40-54" (Basic: old 12,35  $\rightarrow$  new II-9, I-A)

## 2.3 Change in table number and Excel worksheet posted in e-Stat as statistical tables

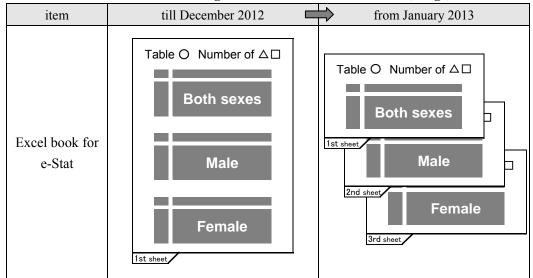
# 2.3.1 Change in table number

- · Give number by labour force status in front
  - Basic: I...Population, II...Employed, III...Unemployed, IV Households
  - Detailed: I...Population, II...Employed, III...Unemployed, IV...Not in Labour Force, V...Households
- Name each Excel book beginning the number by type of tabulation: Basic(Whole Japan) beginning "1", Basic(Regional) beginning "2", Detailed beginning "4", ex. Basic(Whole Japan) Ⅱ-3 → "102030.xls")
- Give alphabet instead of number for annual tabulation, except Basic II-11-4.

## 2.3.2 Change in Excel worksheet of tables for e-Stat

- Change table layout from current form(repeating stub and head of table) to separated form by attribute(NOT repeating stub and head of table) and introduce freezing panes
- · Standardize cell (row and column) number due to independent worksheet by attribute

Table 8 : Change in Excel worksheet for e-Stat (image)



# 2.4 Partly introducing X-12-regARIMA for seasonal adjustment

• For further information, please refer to the following website.

URL: http://www.stat.go.jp/english/data/roudou/sa/index.htm