

# Planning for the 2010 Round Population Census Cambodia

By Has Bunton The 11th Meeting of the Heads of National Statistical Offices of East Asian Countries 6-8 Nov., 2006 Tokyo, Japan

1



National Institute

of Statistics Ministry of Planning CAMBODIA

2

# Background



Population censuses and surveys in Cambodia history: Pop. Count 1921, DS 1946, DS 1958, DS 1959, First Pop.Census 1962, Count 1980, DS 1996, 2<sup>nd</sup> Pop.Census 1998, CIPS 2004

- There was no census for 36 years
- The 1998 General Population Census was almost entirely supported by UNFPA
- No major problems and constraints encountered

# Results and Constraints, Last Census 1998



- Strip Str
- PES found 1.78% undercount
- Some villages and districts not enumerated due to security reason. Those population estimated to 45,000.
- 60,000 Cambodians temporarily displaced to camps in Thailand

#### Other Constraints and Strengths, Last Census 1998



- Limited human resources and census experience
- Two resident advisers, one for census and another for data processing
- Started from almost empty-handed
- Lots of training conducted: specialized and on-the-job
- People not heard of census for a long time. Therefore, lots of campaigns and advocacy conducted

# Census Output, 1998



Preliminary report in Sep. 1998

- Final general report in Sep. 1999, national and provincial level
- Several other specialized and analytical reports including population projection followed
- All reports are available to public in soft copy in the form of CD-ROM and email attachment
- Dissemination workshop and seminar at cities and provinces



# Sample IT Outputs Census 1998

# Sample Table Retrieval System



Sec.								
	IMPS 4.1 Text Viewer - [Tabf	ile]						_ 8 ×
1		dow <u>H</u> elp						_ 8 ×
A Street								
		````	Ff 💡					
	Table Al-A. Popu	lation by Singl	le Years of A	ye and Sex.				<b></b>
				Sex				
1.1.1.1.1.1.1.1.1.1.1.1.1.1.1.1.1.1.1.1.	Age in	Total	% of	Number of	% of	Number of	% of	
	Single Years	Population	Population	Males	Males	Females	Females	
	01 Banteay Mean	n Chey - Urban						
5-1	TOTAL	98,848	100.0	48,056	48.6	50,792	51.4	
	$\frac{1}{0-4}$	12,339	12.5	6,245	13.0	6,094	12.0	
Shale in	0	2,057	2.1	1,076	2.2	981	1.9	
ALC: NOT	1	2,386	2.4	1,184	2.5	1,202	2.4	
	2	2,453	2.5	1,229	2.6	1,224	2.4	
and the second second	3	2,676	2.7	1,364	2.8	1,312	2.6	
	4	2,767	2.8	1,392	2.9	1,375	2.7	
	5 - 9	15,018	15.2	7,695	16.0	7,323	14.4	
In the state	5	3,103	3.1	1,579	3.3	1,524	3.0	
A Mark	6	2,962	3.0	1,550	3.2	1,412	2.8	
	7	3,233	3.3	1,593	3.3	1,640	3.2	
	8	3,086	3.1	1,633	3.4	1,453	2.9	
A DESE	9	2,634	2.7	1,340	2.8	1,294	2.5	
A TRANSPORT	10 - 14	15,200	15.4	7,784	16.2	7,416	14.6	
A Chief	10	3,328	3.4	1,749	3.6	1,579	3.1	
Par and	11	2,897	2.9	1,478	3.1	1,419	2.8	
Walk and	12	3,122	3.2	1,559	3.2	1,563	3.1	
	13	3,024	3.1	1,573	3.3	1,451	2.9	
<b>人自己</b> 此是是	14	2,829	2.9	1,425	3.0	1,404	2.8	
	15 - 19	12,015	12.2	6,013	12.5	6,002	11.8	
	15	2,793	2.8	1,457	3.0	1,336	2.6	
	16	2,715	2.7	1,386	2.9	1,329	2.6	
A Second	17	2,588	2.6	1,322	2.8	1,266	2.5	
1	18	2,426	2.5	1,136	2.4	1,290	2.5	
	19	1,493	1.5	712	1.5	781	1.5	-
					1			
					California de la			
	For Help, press F1				Sel: (none)	יטן ו	VR Size: 122K	b  Pos: (1,1)

# Sample Macro Level Database

- Village level database.
- Aggregated and grouping data of variables.
- Ready for Tabulation and

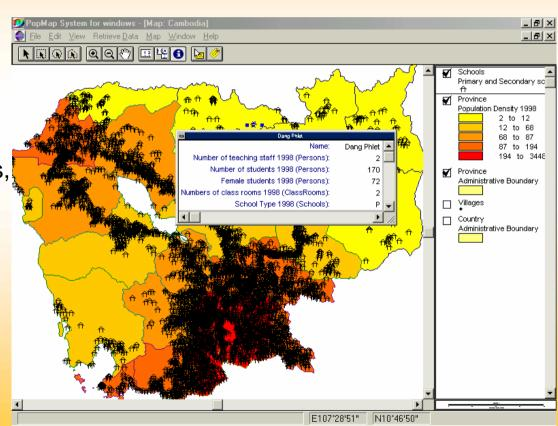
2) P1	File Edit View	insert Form		<u>W</u> indow <u>H</u> e ダ ∽ → ⇔		Σ f≈ <mark>2</mark> ↓	ZI MU	<b>A</b> 100%	- 2,			_ 8
Aria		- 10 -				or +0						
MIIG				EEE	\$	%,	÷:0   1≓≕		· 🥙 - 🗛	••		
_	G45 -	<u> </u>	0024 C	D	E	F	G	1			K	
1	A	DISTRICT	COMMUNE	D	MAL 5	MAL 6	MAL 7	H MAL 8	MAL 9	J MAL 10	MAL 11	MAL 1
2	01	02	01	01	00015	00009	00012	00011	00017	00005	00015	00008
	01	02	01	02	00028	00018	00012	00026	00016	00003	00013	00020
	01	02	01	03	00020	00027	00017	00031	00025	00038	00029	00028
	01	02	01	04	00014	000027	00027	00010	00023	00018	000020	00020
	01	02	01	05	00009	00009	00011	00010	00009	00011	00011	00010
	01	02	01	06	00007	00012	00015	00010	00011	00018	00016	00018
	01	02	01	07	00019	00022	00026	00023	00014	00036	00023	00024
	01	02	01	08	00009	00009	00008	00007	00006	00012	00009	00006
	01	02	01	09	00013	00018	00019	00023	00015	00015	00015	00012
	01	02	01	10	00007	00008	00008	00010	00006	00009	00013	00011
12	01	02	01	11	00021	00024	00010	00013	00014	00015	00011	00019
13	01	02	01	12	00013	00010	00008	00013	00009	00011	00009	00007
14	01	02	01	13	00014	00023	00016	00014	00019	00019	00014	00018
15	01	02	01	14	00024	00020	00015	00013	00007	00010	00016	00011
16	01	02	01	15	00006	00009	00011	00007	00011	00008	00012	00007
17	01	02	01	16	00010	00011	00007	00007	00006	00003	00004	00005
	01	02	01	17	00017	00010	00011	00005	00006	00010	80000	00008
	01	02	01	18	00020	00034	00021	00022	00035	00031	00016	00027
	01	02	01	19	00018	00008	00016	00007	00017	00009	00006	00012
	01	02	01	91	00003	00003	00006	00002	00000	00003	00005	00002
_	01	02	02	01	00008	00002	00005	00004	00004	00001	00004	00002
	01	02	02	02	00005	00005	00009	00009	00007	00010	00017	00012
	01	02	02	03	00005	00013	00012	00022	00012	00012	00013	00017
	► ► \V_AGE	SIN /										Þ

National Institu of Statistics

CAMBODIA

## **Sample GIS System**

- Provide geo maps with layers down to communes.
- The database with demographic and socio-economic indicators. Villages, schools, routes, and rivers are also available.



National Institute of Statistics Ministry of Planning CAMBODIA

#### **Sample Micro Level Database**

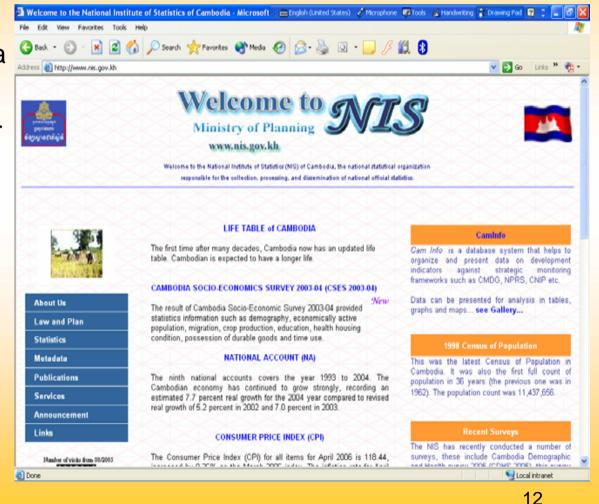


- The database contains data records of the individual persons and households aggregated to village level for confidentiality
- WinR+ software package with convenient graphical interfaces included for customized cross tabulation for any user-defined geographical area.

winR+ C:\WIN	RPLUS\FINAL\CMB.M	NDB - [Uutput Manag	jei j		
<u> F</u> ile <u>T</u> able <u>H</u>	elp				_ 8
Dø		]		?	
	5 <b>15 2 4</b> E.	syTabs_Crosstab (1)		•	
winR+ Versior	1.2 06-25-2001	21:32			
Workspace	- Normalia - State				
c:\winrplus\fin: Command Set					
easytab Selection					
sel1 (SELSET	)				
For	, ,				
	= 5 And person.age <	= 17			
Crosstabs					
Crosstabs OF Main Activ	ity (PERSON.ACTIVI	TY)			
Crosstabs OF Main Activ		TY)			
Crosstabs OF Main Activ BY Sex of res	ity (PERSON.ACTIVI pondent (PERSON.SI	TY)			
Crosstabs OF Main Activ	ity (PERSON.ACTIVI pondent (PERSON.SI	TY) EX)			
Crosstabs OF Main Activ BY Sex of res	ity (PERSON.ACTIVI pondent (PERSON.SI Sex of respondent MALE	TY) EX) FEMALE	Total		
Crosstabs OF Main Activ BY Sex of res Main Activity Categories	ity (PERSON.ACTIVI pondent (PERSON.SI Sex of respondent MALE 1	TY) EX) FEMALE 2	Total 36		
Crosstabs OF Main Activ BY Sex of res Main Activity Categories EMPLOYED	ity (PERSON.ACTIVI pondent (PERSON.SI Sex of respondent MALE 1 17	TY) EX) FEMALE 2 19	Total 36		
Crosstabs OF Main Activ BY Sex of res Main Activity Categories EMPLOYED HOME MAKER	ity (PERSON.ACTIVI pondent (PERSON.SI Sex of respondent MALE 1 17 6	TY) EX) FEMALE 2 19 2	36 8		
Crosstabs OF Main Activ BY Sex of res Main Activity Categories EMPLOYED	ity (PERSON.ACTIVI pondent (PERSON.SI Sex of respondent MALE 1 17	TY) EX) FEMALE 2 19	36		
Crosstabs OF Main Activ BY Sex of res Main Activity Categories EMPLOYED HOME MAKER STUDENT	ity (PERSON.ACTIVI pondent (PERSON.SI Sex of respondent MALE 1 17 6 72	TY) EX) FEMALE 2 19 2 62	36 8 134		
Crosstabs OF Main Activ BY Sex of res Main Activity Categories EMPLOYED HOME MAKER STUDENT DEPENDENT	ity (PERSON.ACTIVI pondent (PERSON.SI Sex of respondent MALE 1 17 6 72 41	TY) EX) FEMALE 2 19 2 62 44	36 8 134 85		
Crosstabs OF Main Activ BY Sex of res Main Activity Categories EMPLOYED HOME MAKER STUDENT DEPENDENT	ity (PERSON.ACTIVI pondent (PERSON.SI Sex of respondent MALE 1 17 6 72 41	TY) EX) FEMALE 2 19 2 62 44	36 8 134 85		
Crosstabs OF Main Activ BY Sex of res Main Activity Categories EMPLOYED HOME MAKER STUDENT DEPENDENT	ity (PERSON.ACTIVI pondent (PERSON.SI Sex of respondent MALE 1 17 6 72 41	TY) EX) FEMALE 2 19 2 62 44	36 8 134 85		
Crosstabs OF Main Activ BY Sex of res Main Activity Categories EMPLOYED HOME MAKER STUDENT DEPENDENT	ity (PERSON.ACTIVI pondent (PERSON.SI Sex of respondent MALE 1 17 6 72 41	TY) EX) FEMALE 2 19 2 62 44	36 8 134 85		
Crosstabs OF Main Activ BY Sex of res Main Activity Categories EMPLOYED HOME MAKER STUDENT DEPENDENT	ity (PERSON.ACTIVI pondent (PERSON.SI Sex of respondent MALE 1 17 6 72 41	TY) EX) FEMALE 2 19 2 62 44	36 8 134 85		
Crosstabs OF Main Activ BY Sex of res Main Activity Categories EMPLOYED HOME MAKER STUDENT DEPENDENT	ity (PERSON.ACTIVI pondent (PERSON.SI Sex of respondent MALE 1 17 6 72 41	TY) EX) FEMALE 2 19 2 62 44	36 8 134 85		4

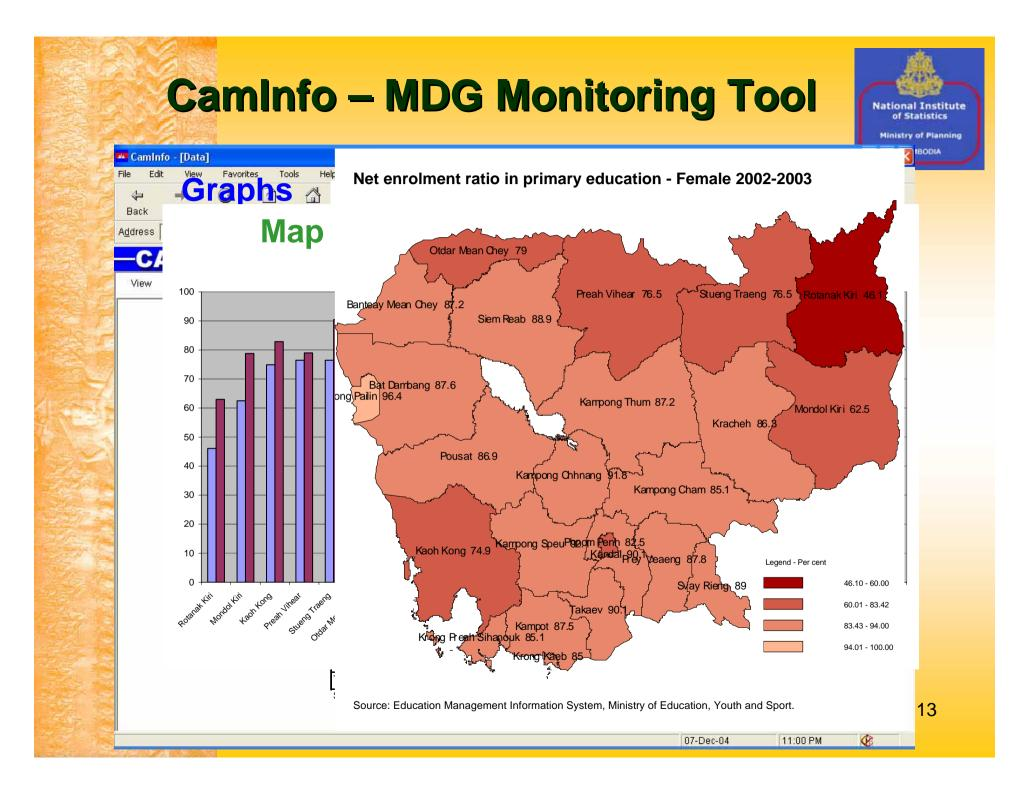
# **Internet in Dissemination**

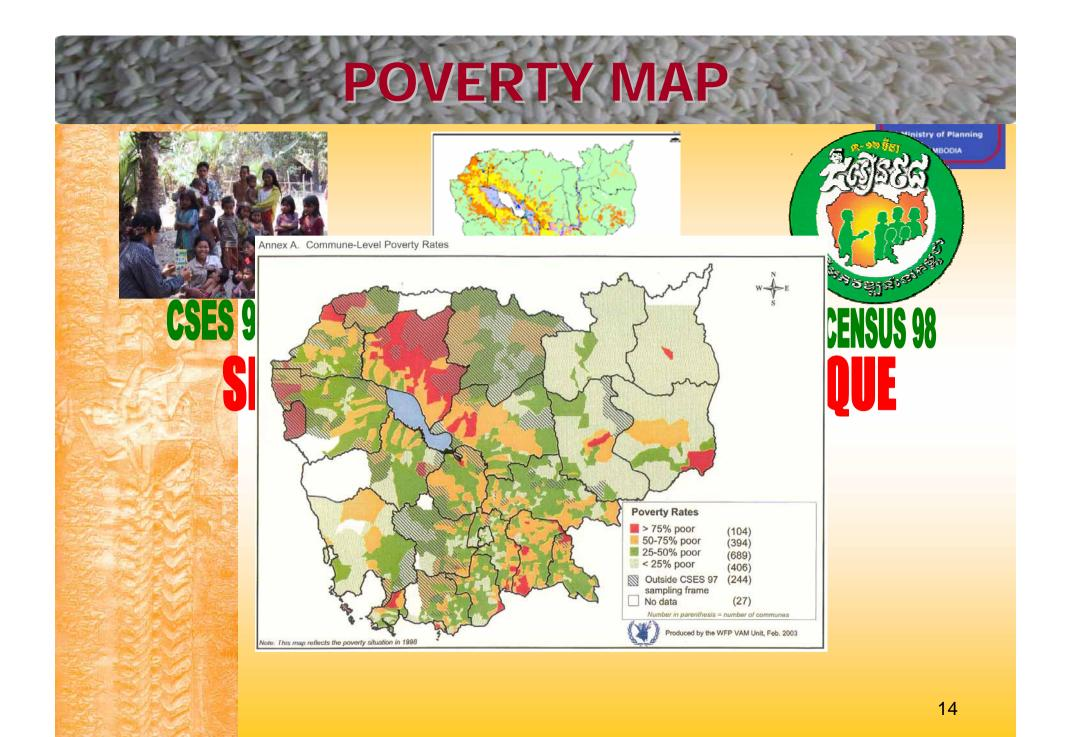
- Display and disseminate comprehensive statistical data derived from various sources.
- Provide up-to-date data collected periodically, such as the Consumer Price Index.
- Offer order form for data request.



National Institute

of Statistics Ministry of Planning CAMBODIA





# Necessity of the Next Census, 2008



- Census data are essential for development planning, decision making, MDG tracking, cornerstone of statistical master plan, and research
- Census provides sole source of reliable data available down to the smallest area
- Value of data and estimated data are faked over time. Surveys cannot completely compensate the gap
- Government and donors reached consensus on census 2008, 3<sup>rd</sup> of March

# **Constraints and Strengths, Census 2008**



- Human resource, experience, and facility left over from the last census, 1998.
- Multiple donors and supports. At the moment: UNFPA, SBJ/JICA, German, and contribution of Royal Gov. of Cambodia
- Increased management and coordination required between government and donors and between donor and donor.
- Statistical village boundary will be generated for dissemination and public use

## Special Support of Statistics Bureau of Japan (SBJ)



- Strong and systematic support to NIS is being provided by SBJ through JICA upon request of NIS's DG for technical cooperation to SBJ's DG
- Start with "Project on Improving Official Statistics in Cambodia". Large scale statistical training being provided to statistical staff at NIS, line ministries, and statistical staff in all provinces. Census preparation (census mapping) is also being supported. These activities are being implemented smoothly and successfully
- To initiate significant support for all aspects of the census 2008 in phase 2 of the project

# **Budget and Funding** for the Census, 2008



- Census Planning and Preparation Phase
- Census Cartography and EA delineation
- Equipment, operation, and maintenance
- Training of census's enumerators and supervisors
- Census's enumeration incentive
- Transportation/Supply/Vehicles
- Data Processing
- Analysis and dissemination

## Current State of Preparedness, Census 2008 (1)



- Ad-hoc international technical support advising and verifying the works of the built capacity
- Census questionnaire (Form A: house listing, and Form B: household questionnaire) is prepared, tested, and finalized.
- PC processing is planned, CSPro for data processing
- Similar or better outputs and disseminations are expected.

## Current State of Preparedness, Census 2008 (2)



- Launch of Census Plan was honored by Prime Minister
- Sub-degree on census has been approved and enacted
- National Census Committee (NCC) is established. It is chaired by deputy prime minister in charge of Ministry of Interior
- Census Technical Committee is formed and chaired by Senior Minister, Ministry of Planning



## Current State of Preparedness, Census 2008 (3)



- DG of NIS will function as the Director General of Census
  supported by his subordinates, DDG and Director of Census Department
- Staff capacity has been reviewed, gap identified, strengthening started

## Current State of Preparedness, Census 2008 (4)



- The provincial planning offices will act as provincial census offices with the provincial director at the head as provincial census officer (PCO)
- There will be a provincial census committee with provincial Governor as Chairperson to guide the PCO
- The appointments of enumerators and supervisors would be made by the provincial Director in consultation with the Planning and Monitoring Division of the census office at NIS
- Most of the enumerators and supervisors will be drawn from school teachers.

## Current State of Preparedness, Census 2008 (5)



- The enumeration is proposed to be undertaken during March 2008 for two weeks with midnight of March 3 (00-00 hours) as reference time. It will exactly mark a ten year interval after the last 1998 census
- House to house visit will be made by enumerators for enumeration of each individual in every household
- The households will include normal, institutional and homeless households.
- The de facto method will be adopted for census enumeration

## Current State of Preparedness, Census 2008 (6)



- Training will be provided to senior staff, trainers, who, in turn, will train enumerators
- Data processing will be organized, conducted, and monitored centrally at NIS. Data entry and editing will be undertaken using CS-Pro, IMPS and Visual Basic software
- Tabulation is planned for about 70 priority tables to be available for national, provincial, and district level

## Current State of Preparedness, Census 2008 (7)



- After the national level and provincial level tables are ready, analytical workshop will be conducted on each topic with expert assistance and participation of national subject matter specialists
- A series of analytical reports following a general report are expected to be produced thereafter
- Dissemination of census data will be undertaken extensively to cover from national to provincial and district level of administration, researchers and the general data users through dissemination and data utilization workshops, seminars and meetings
- ICT will be utilized more extensively for dissemination



## **THANK YOU**