

Turnover Postal and Courier Activities in Sweden

Eva-Marie Gustafsson eva-marie.gustafsson@scb.se













Outline of presentation

Part 1: Definition of service being collected

Part 2: Market conditions

Part 3: Turnover data method

Part 1: Definition of service being collected

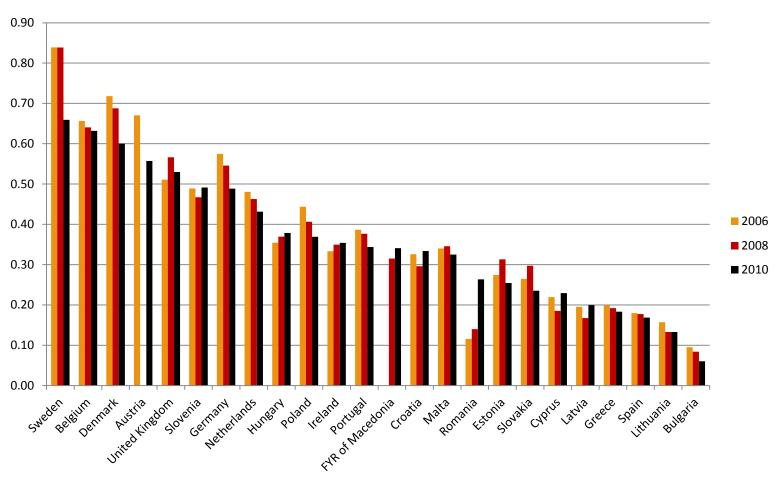


Part 1: Definition of service

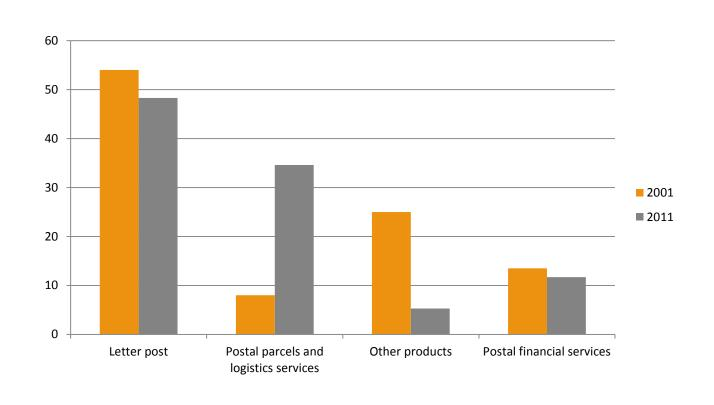
- NACE 53: Postal and Courier Activities
- Swedish classification divided into:
 - Postal Activities under Universal Service Obligation (NACE 53.10)
 - Other Postal and Courier Activities, (NACE 53.20)
 - Other Postal Activities (53.201)
 - Courier Activities (53.202)
 - Newspaper Distribution (53.203)

Part 2: Market conditions

Domestic turnover (% of the GDP)



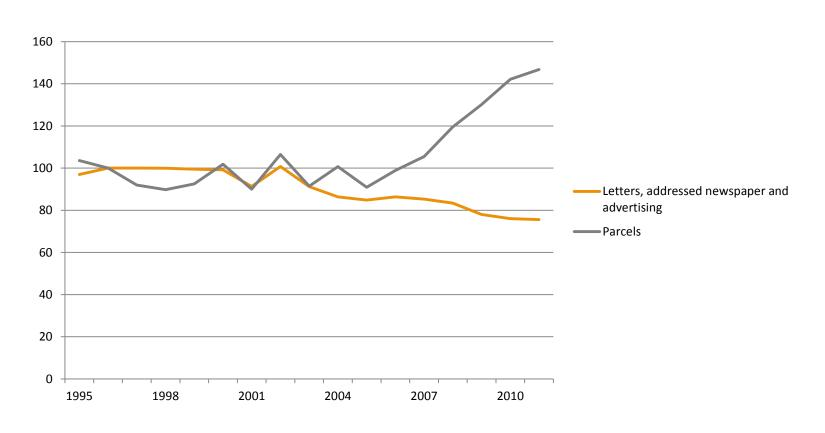
International postal market by type of service (%).





Traffic volume in Sweden

 Traffic volume letters, parcels 1995-2012, Index 1996=100



History for Postal services in Sweden




- Post farmers and mail carriers. (Well into the 20th century)
- Horse (1831 to 1888)
- Bicycles (late 1800s)
- Railways (first railway in Sweden opened in 1856 and all Swedish second-class mail has been sent by rail since 2001)
- By water (Steamboats 1840s. Steamboat sub post offices 1869.
 Today, a great deal of Swedish mail is transported by boat.)
- Automobiles (1903)
- By air (By unmanned balloons, 1808-09. By Airplane, 1920)



Postal Activities in recent times

- The Swedish National Post Office's monopoly in Sweden terminated on 1st of January in 1993
- A new Postal Law was put into place in 1994 (permission is required)

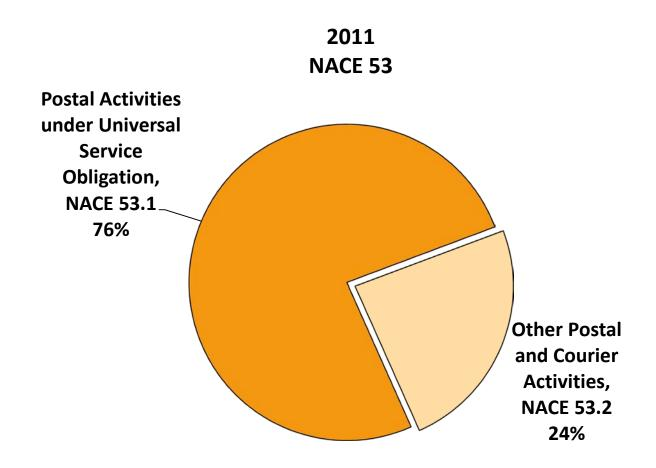


Postal Activities in recent times

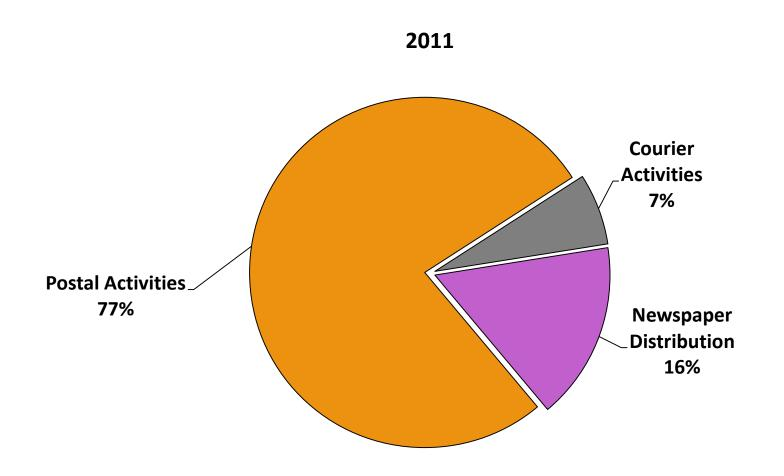
- 1994, the Swedish National Post Office was at the same time converted into Posten AB, a limited liability company
- 2009, to meet the increasing competition, Posten AB and Post Denmark A/S decided to merge into PostNord AB



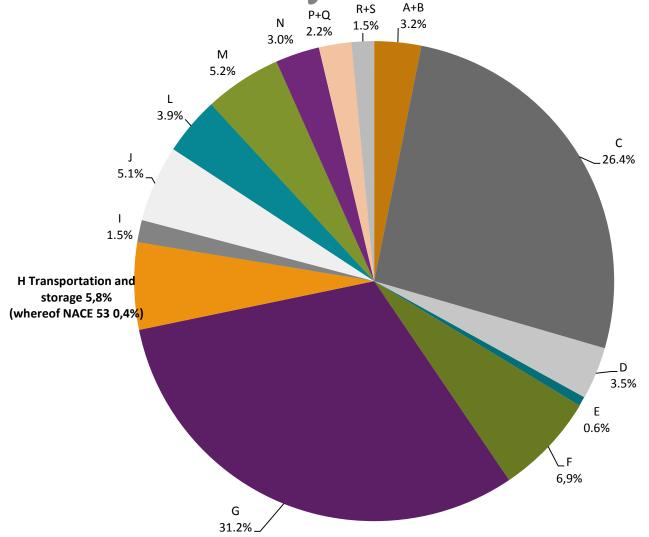
Turnover by NACE group



Turnover by type of activities



Turnover by NACE section

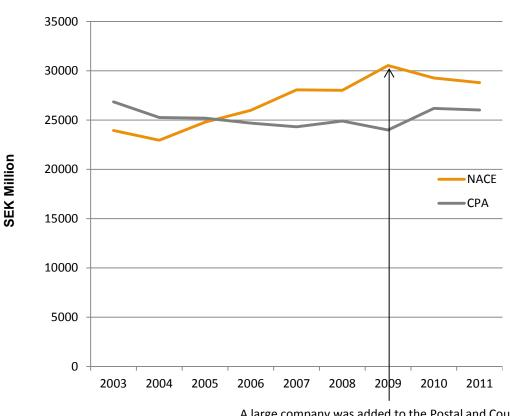


Comparision to Swedish GDP

- Swedish GDP grew considerably during the years after the financial crisis (2009-2011)
- The development in the postal market has not been that positive
- A key factor is the trend to substitute physical with electronical communication



Turnover by division and product



A large company was added to the Postal and Courier Activities due to reclassification but their turnover was still reported on a CPA belonging to their old classification.

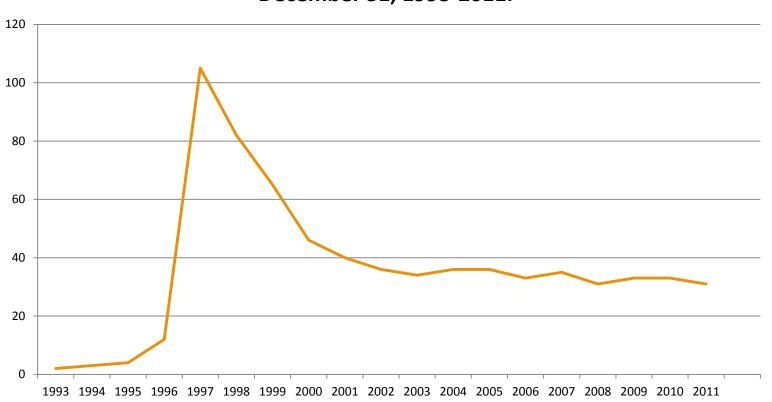
Market conditions

NACE 53

- NACE 53.1 is, by far, the greatest division within this sector with over 75% of the turnover and the employees
- Legislation: To carry out Postal Activities (53.1 and 53.201) a permission from the Swedish Post and Telecom Authority is required
- Since PostNord, the old Swedish National Post
 Office's, has a long history and a wide network, it is
 difficult for other enterprises to enter the market

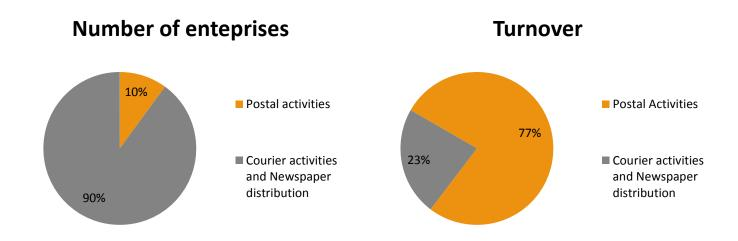
Market conditions

Number of enterprises with permission to deliver post on December 31, 1993-2011.



Market conditions

 Courier Activities and Newspaper Distribution industry is more competitive. They account for 90% of the enterprises in NACE 53 but slightly over 20% of the turnover in 2011



Part 3: Turnover data method



Short-Term Statistics (STS)

- Service production index
- Quarterly and monthly statistics, only turnover
- EU-regulated survey
- Sample survey
- Results presented as development indices, released t+35 days
- Data in NACE Rev2 2000-
- No admin data used at present

Structural Business Statistics (SBS)

- EU-regulated survey
- Based on administrative (tax) data
 - 600 largest enterprises surveyed separately (one enterprise within NACE 53)
 - Sample 17 000 enterprises for turnover by product (23 enterprises within NACE 53)
- Transmission to NA t+15 months
- Preliminary results delivery to Eurostat t+10 months, definitive t+18 months



SBS

Turnover by products within NACE 53:

Variable	CPA 2008	Name
v1887	53	Postal services, courier business and newspaper distribution

- 91% in NACE 53, is located on this product (5% in a CPA belonging to NACE 49, land transportation)
- No other NACE divison has reported on this product



Survey, Postal services 2012

- Statistics Sweden cooperates with Transport Analysis (TRAFA) and the Swedish Post and Telecom Authority
- Since 1995
- Terms of infrastructure, operators, traffic volume and economic values
- Dissemination in June t+1



Survey, Postal services 2012

- Comprehensive survey of enterprises operating in Postal and Courier Activities during a year
- Population 333 enterprises
- Four different questionnaires
 - Postal Activities, SNI 53.100 and SNI 53.201
 - PostNord AB and City Mail Sweden AB both got comprehensive individual questionnaires
 - One for the other enterprises with a Swedish Post and Telecom Authority permit (less comprehensive)
 - Less comprehensive questionnaire for enterprises with Courier Activities (SNI 53.202) and Newspaper Distribution (SNI 53.203)



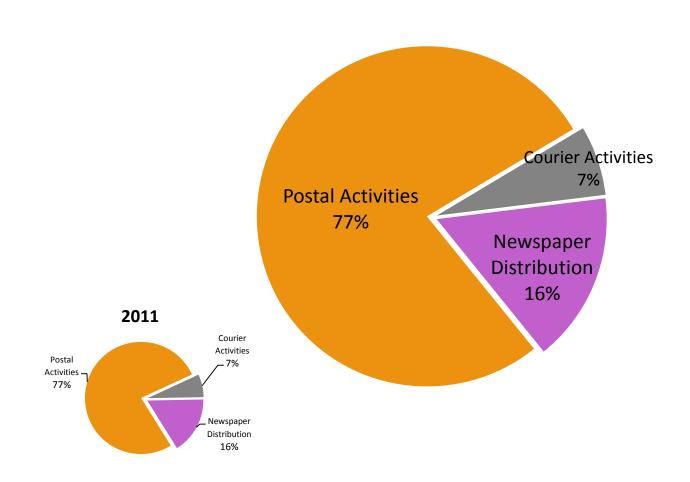
Survey, Postal services

Data from 2012 is available.

Variable	Postal activities	Courier Activities	Newspaper distribution	Total
	NACE 53.1+ SNI53.201	SNI 53.202	SNI 53.203	NACE 53
No. of enterprises	39	272	22	333
No. of employees	23 736	1 317	5 658	30 711
Turnover SEK Million	21 994	1 882	4 587	28 794

Turnover by type of activities 2012 (%).

Turnover 2012





Thank you for your attention!